MODEL DISCIPLINE: Y - Specalist Manufacturer

MODEL REFERENCE: 16-DD-TS-ZZ-M3-Y-2001-Wall_LOD300

REVIT VERSION: Revit 2019.2.5

(Generic Model Schedule
	ColourRange_KS
DRI-001	Stone White
DRI-002	Bone White
DRI-003	Almond
DRI-004	Sandstone
	Sierra Tan
DRI-006	Medium Bronze
	Dark Bronze
	Cityscape
DRI-009	Slate Grey
DRI-010	Musket Grey
DRI-011	Charcoal
DRI-012	Matte Black
DRI-013	Arcadia Green
DRI-014	Hemlock Green
DRI-015	Forest Green
DRI-016	Hartford Green
DRI-017	Berkshire Blue
DRI-018	Military Blue
DRI-019	Interstate Blue
DRI-021	Terra Cotta
DRI-022	Colonial Red
	Bergundy
DRI-025	Silver*
	Copper Wire*
DRI-028	Champagne*
DRI-030	Weathered Zinc*

Dri-Design US Color Options



* Indicate Mica Paint

Custom Colors Available Upon Request



16Tapered Series-LOD300



Facade System

Dri-Design

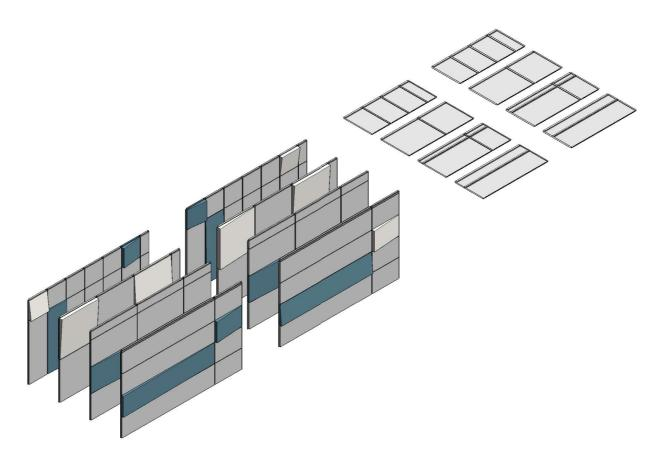
Dri-Design P.O. Box 1286 Holland, Michigan 49422

Tel: (616) 355-2970

Email: Sales@Dri-Design.com

TAPERED SERIES

To be used only for building and premises design. Do not use for ordering.





Wall Panel System

Dri Design

P.O. Box 1286
Holland, Michigan 49422
Website: www.dri-design.com
Email: bimdesigner@kingspan.com
Sales@Dri-Design.com

Notes

FOR CONCEPTUAL DESIGN USE ONLY. NOT TO BE USED FOR MANUFACTURING

FIRE CLASSIFICATIONS ARE SUBJECT TO METHOD OF ASSEMBLY, ORIENTATION AND STEEL COATING. PLEASE CONSULT KINGSPAN TECHNICAL DEPARTMENT FOR DETAILS.

TO REQUEST A KINGSPAN REVIT SPECFICATION PLEASE SCAN THE QR CODE BELOW AND COMPLETE THE ONLINE FORM





01	Issued	01/11/2022		
02	Revision	11/04/2024		
CODE S2-P02		SUITABILITY DESCRIPTION Suitable for Information	ı	
STA	TUS	PURPOSE OF ISSUE		
S2		Shared (Non-contractual)		
CLIENT				
Kingspan Insulated Panels				

PROJEC

16Tapered Series-LOD300

DRAWIN

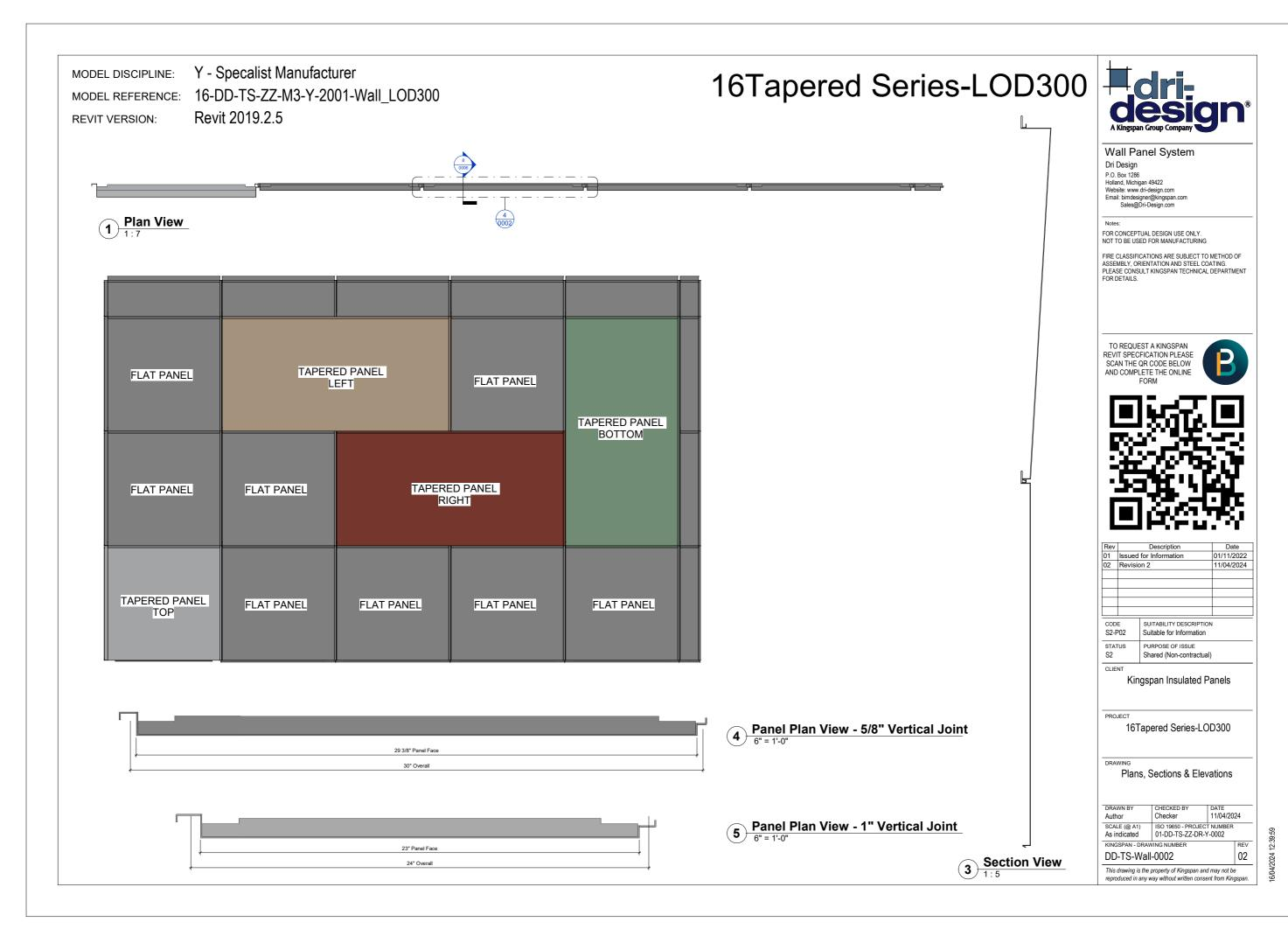
Project Overview

	Author	Checker	11/04/20	24
	SCALE (@ A1)	1SO 19650 - PROJEC 01-DD-TS-ZZ-DR-\		
-	KINGSPAN - DRAV	/ING NUMBER		R

DD-TS-Wall-0001

This drawing is the property of Kingspan and may not be

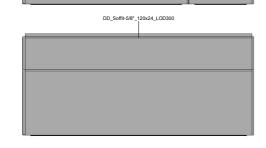
02



Y - Specalist Manufacturer MODEL DISCIPLINE:

16-DD-TS-ZZ-M3-Y-2001-Wall_LOD300 MODEL REFERENCE:

Revit 2019.2.5 REVIT VERSION:





16Tapered Series-LOD300 designation of the company of the company



Wall Panel System

Dri Design

P.O. Box 1286 Holland, Michigan 49422 Website: www.dri-design.com Email: bimdesigner@kingspan.com Sales@Dri-Design.com

FOR CONCEPTUAL DESIGN USE ONLY. NOT TO BE USED FOR MANUFACTURING

FIRE CLASSIFICATIONS ARE SUBJECT TO METHOD OF ASSEMBLY, ORIENTATION AND STEEL COATING. PLEASE CONSULT KINGSPAN TECHNICAL DEPARTMENT FOR DETAILS.

REVIT SPECFICATION PLEASE SCAN THE QR CODE BELOW AND COMPLETE THE ONLINE





Description	Date
Issued for Information	01/11/2022
Revision 2	11/04/2024
	Issued for Information

S2-P02 Suitable for Information PURPOSE OF ISSUE Shared (Non-contractual) STATUS S2

CLIENT

Kingspan Insulated Panels

16Tapered Series-LOD300

Soffit Panels

1	DRAWN BY	CHECKED BY	DATE	
ı	Author	Checker	11/04/20	24
1	SCALE (@ A1)	ISO 19650 - PROJEC	T NUMBER	
ı	3/4" = 1'-0"	01-DD-TS-ZZ-DR-Y	′-0003	
1	KINGSPAN - DRAV	VING NUMBER		F

02 DD-TS-Wall-0003 This drawing is the property of Kingspan and may not be reproduced in any way without written consent from Kingspan.

Y - Specalist Manufacturer MODEL DISCIPLINE:

16-DD-TS-ZZ-M3-Y-2001-Wall LOD300 MODEL REFERENCE:

Revit 2019.2.5 **REVIT VERSION:**

24"

16Tapered Series-LOD300 designation

Height (H): H >4"

Width (W): W > 4"

W< 24": H < 120" 24" < W < 30": H < 60" 30" < W < 48": H < 48" 48" < W < 60": H < 30"

H < 24": W < 120"

Panel Size Parameters:

60" < W < 120": H < 24"

24" < H < 30": W < 60" 30" < H < 48": W < 48" 48" < H < 60": W < 30" 60" < H < 120": W < 24"

These are the recommended maximum size panel guides. If the panel you would like fits inside these guides, Dri-Design can easily manufacture it. For larger sizes, please contact a Dri-Design

representative to discuss your specific requirements.

Starting depth from 1 1/4" - 4" with taper to 1 1/4" - 4" no

Wall Panel System

Dri Design

P.O. Box 1286 Holland, Michigan 49422 Website: www.dri-design.com Email: bimdesigner@kingspan.com Sales@Dri-Design.com

FOR CONCEPTUAL DESIGN USE ONLY. NOT TO BE USED FOR MANUFACTURING

FIRE CLASSIFICATIONS ARE SUBJECT TO METHOD OF ASSEMBLY, ORIENTATION AND STEEL COATING.
PLEASE CONSULT KINGSPAN TECHNICAL DEPARTMENT
FOR DETAILS.

REVIT SPECFICATION PLEASE SCAN THE QR CODE BELOW AND COMPLETE THE ONLINE





Rev		Description	Date
01	Issued	for Information	01/11/2022
02	Revision	on 2	11/04/2024
COD S2-F	_	SUITABILITY DESCRIPTION Suitable for Information	
0747	rus	PURPOSE OF ISSUE	

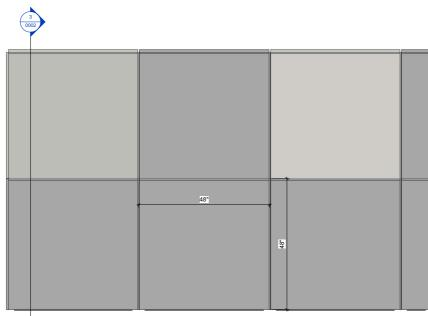
Kingspan Insulated Panels

16Tapered Series-LOD300

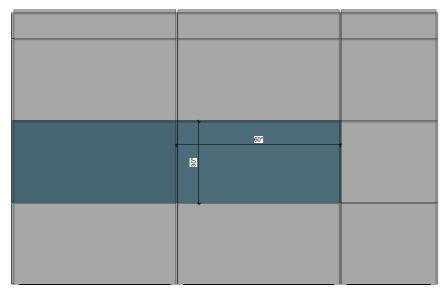
Standard Panel Size Configurations

Author	Checker	11/04/20	24
SCALE (@ A1) As indicated	ISO 19650 - PROJECT 01-DD-TS-ZZ-DR-Y		
KINGSPAN - DRAW	/ING NUMBER		RE

02 DD-TS-Wall-0004 This drawing is the property of Kingspan and may not be

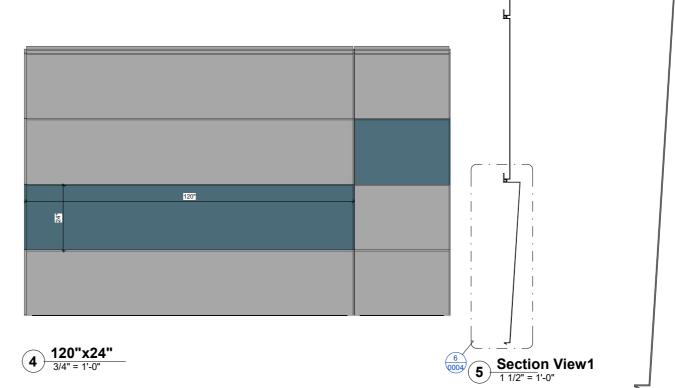


48"x48"



3 60"x30" 3/4" = 1'-0"

24"x72" 3/4" = 1'-0"



6 Tapered Panel

Y - Specalist Manufacturer MODEL DISCIPLINE:

16-DD-TS-ZZ-M3-Y-2001-Wall_LOD300 MODEL REFERENCE:

Revit 2019.2.5 REVIT VERSION:

16Tapered Series-LOD300 designation of the company of the company



Wall Panel System

Dri Design
P.O. Box 1286
Holland, Michigan 49422
Website: www.dri-design.com
Email: bimdesigner@kingspan.com
Sales@Dri-Design.com

FOR CONCEPTUAL DESIGN USE ONLY. NOT TO BE USED FOR MANUFACTURING

FIRE CLASSIFICATIONS ARE SUBJECT TO METHOD OF ASSEMBLY, ORIENTATION AND STEEL COATING. PLEASE CONSULT KINGSPAN TECHNICAL DEPARTMENT FOR DETAILS.

REVIT SPECFICATION PLEASE SCAN THE QR CODE BELOW





Rev		Description	n	Date
01	Issued	for Informati	on	01/11/2022
02	Revision	n 2		11/04/2024
COD	F	SUITABII ITY	DESCRIPTION	

S2-P02 Suitable for Information PURPOSE OF ISSUE Shared (Non-contractual) STATUS S2

CLIENT

Kingspan Insulated Panels

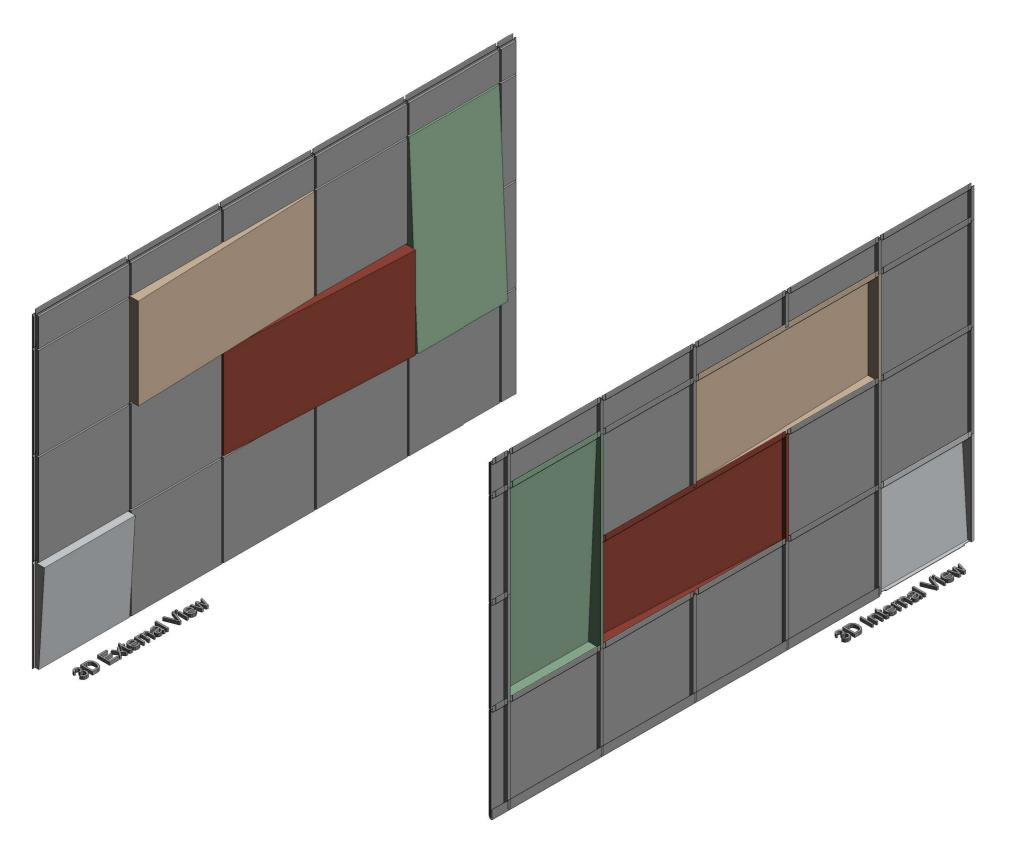
16Tapered Series-LOD300

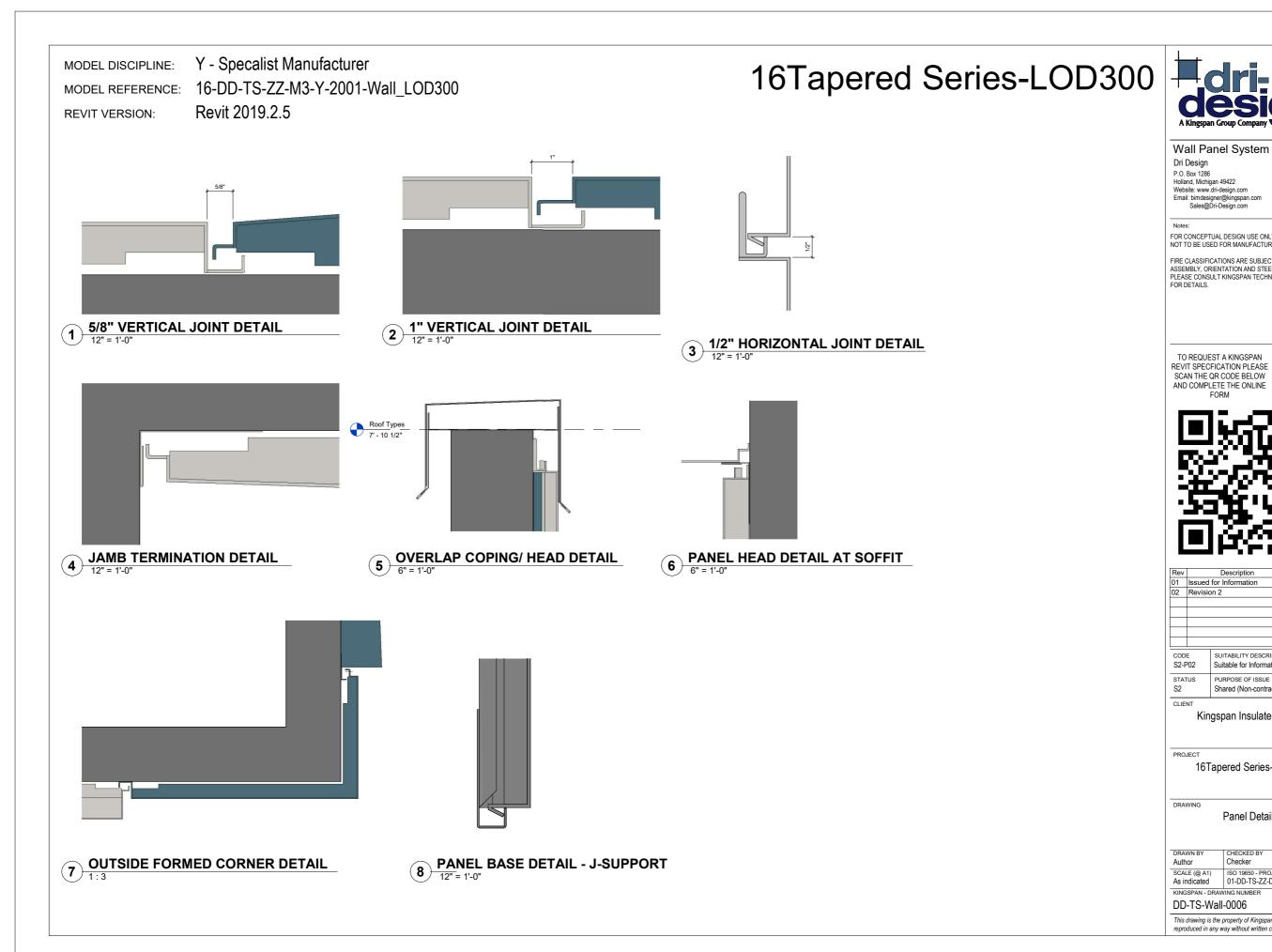
3D Views

Author	OTTEOTIED DT	11/04/2024
SCALE (@ A1)	1SO 19650 - PROJEC 01-DD-TS-ZZ-DR-Y	

KINGSPAN - DRAWING NUMBER DD-TS-Wall-0005

This drawing is the property of Kingspan and may not be reproduced in any way without written consent from Kingspan.







Wall Panel System

Dri Design

P.O. Box 1286
Holland, Michigan 49422
Website: www.dri-design.com
Email: bimdesigner@kingspan.com
Sales@Dri-Design.com

FOR CONCEPTUAL DESIGN USE ONLY. NOT TO BE USED FOR MANUFACTURING

FIRE CLASSIFICATIONS ARE SUBJECT TO METHOD OF ASSEMBLY, ORIENTATION AND STEEL COATING. PLEASE CONSULT KINGSPAN TECHNICAL DEPARTMENT FOR DETAILS.

REVIT SPECFICATION PLEASE SCAN THE QR CODE BELOW





02	Revision	on 2	11/04/2024
CODE S2-P02		SUITABILITY DESCRIPTION Suitable for Information	l

PURPOSE OF ISSUE Shared (Non-contractual)

CLIENT

Kingspan Insulated Panels

16Tapered Series-LOD300

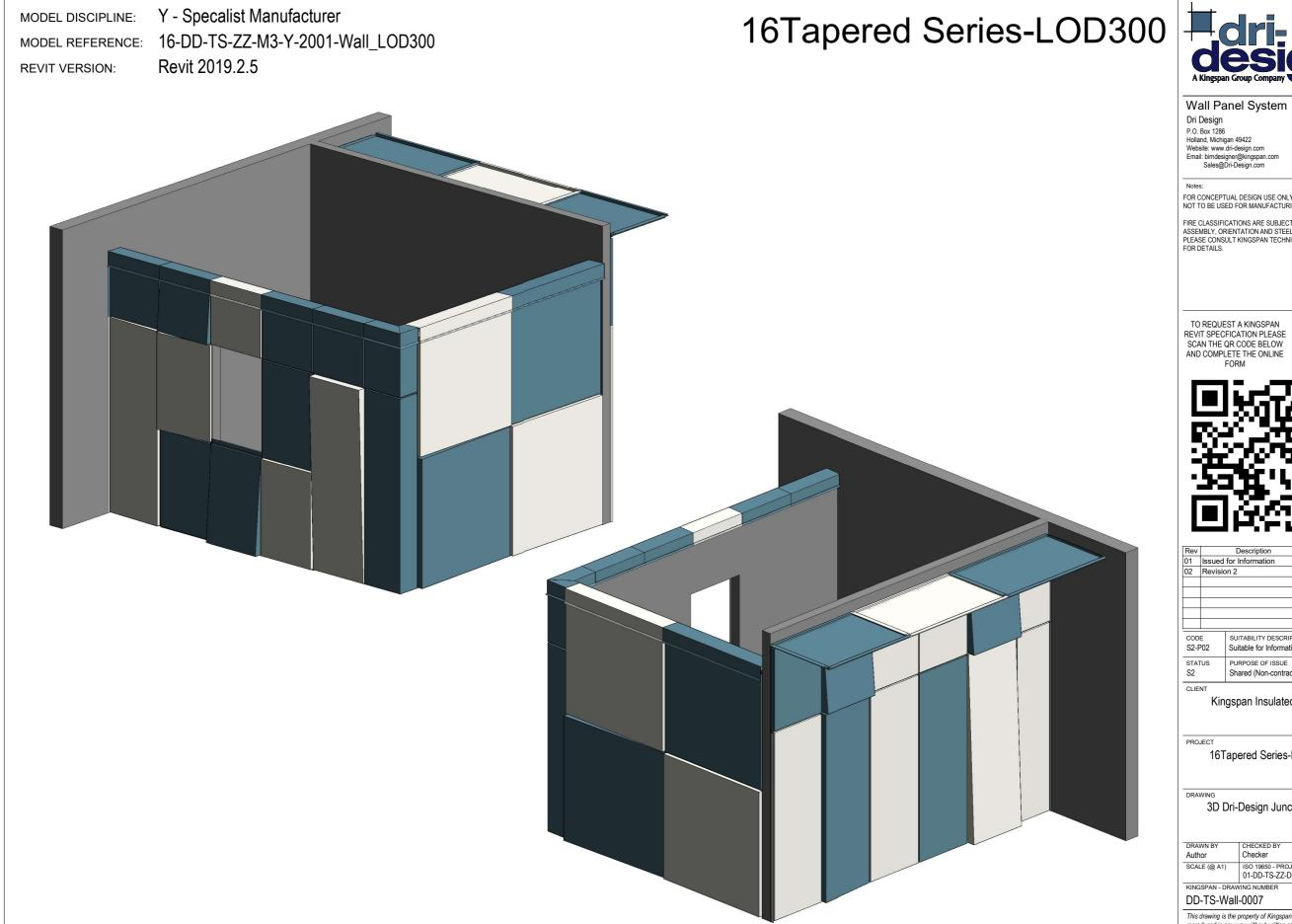
Panel Details

Author	Checker	11/04/20	24
SCALE (@ A1) As indicated	01-DD-TS-ZZ-DR-Y	T NUMBER /-0006	
KINGSPAN - DRAW	/ING NUMBER		RE\

DD-TS-Wall-0006

This drawing is the property of Kingspan and may not be

02





Wall Panel System

Dri Design P.O. Box 1286 Holland, Michigan 49422 Website: www.dri-design.com Email: bimdesigner@kingspan.com Sales@Dri-Design.com

FOR CONCEPTUAL DESIGN USE ONLY. NOT TO BE USED FOR MANUFACTURING

FIRE CLASSIFICATIONS ARE SUBJECT TO METHOD OF ASSEMBLY, ORIENTATION AND STEEL COATING. PLEASE CONSULT KINGSPAN TECHNICAL DEPARTMENT FOR DETAILS.

REVIT SPECFICATION PLEASE SCAN THE QR CODE BELOW AND COMPLETE THE ONLINE FORM





01	Issued	for Information	01/11/2022
02 Revi		on 2	11/04/2024
CODE		SUITABILITY DESCRIPTION	ı

Suitable for Information PURPOSE OF ISSUE Shared (Non-contractual) STATUS S2 CLIENT

Kingspan Insulated Panels

16Tapered Series-LOD300

3D Dri-Design Junction Box

	Author	Checker	11/04/20	24
	SCALE (@ A1)	ISO 19650 - PROJECT NUMBER 01-DD-TS-ZZ-DR-Y-0007		
	KINGSPAN - DRAWING NUMBER			RF\

DD-TS-Wall-0007

This drawing is the property of Kingspan and may not be reproduced in any way without written consent from Kingspan.